

# MINISTRY OF EDUCATION PRIMARY ENGAGEMENT PROGRAMME

GRADE ONE - TERM 2 SUBJECT: LITERACY WEEK - 2 LESSON 2

Name:	Date:
name:	Dale.

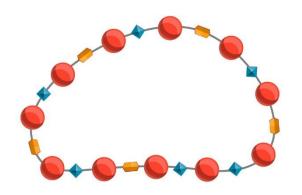
**PHONICS** 

**TOPIC**: Long vowel 'e' (ea says ē)

**FACT/TIP**: Every letter makes a sound.

When two vowels come together the first one says its

name.



# PRACTICE EXAMPLE: 'ea' says /ē/ as in bead

#### ON YOUR OWN

Say the name of each picture. Write -ea under the picture whose name contains the long e sound.








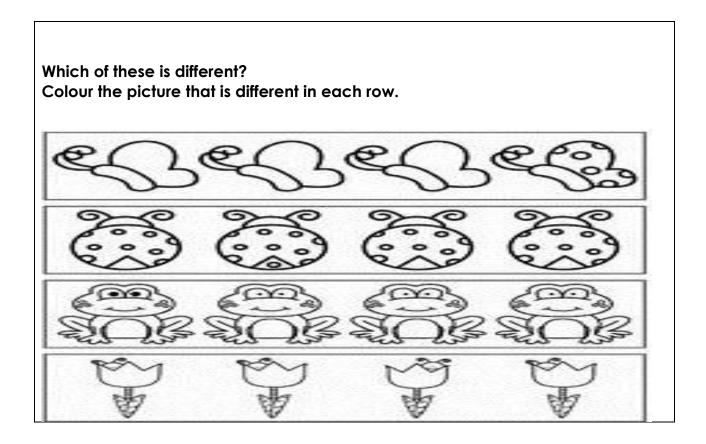
## **VOCABULARY**

**TOPIC: Visual Discrimination** 

**FACTS/TIPS:** We can tell how alike or different objects are by looking at them.

#### ON YOUR OWN:





#### **GRAMMAR**

**TOPIC: PUNCTUATION MARKS** 

FACT/TIP: The exclamation mark (!)

An exclamation mark is used to express strong feelings.

E.g.: I am so excited to see you!

#### ON YOUR OWN

Re-write the following sentences. Add the exclamation mark (!) to make the statement complete.

- 1. You did an awesome job
- 2. That's amazing

3. Ouch\_\_\_ that really hurts\_\_\_\_

## **HOMEWORK:**

Place a tick next to the statements with the exclamation mark.

- 1. Watch out John! \_\_\_\_\_
- 2. What's your name? \_\_\_\_\_
- 3. I have a beautiful pet. \_\_\_\_\_